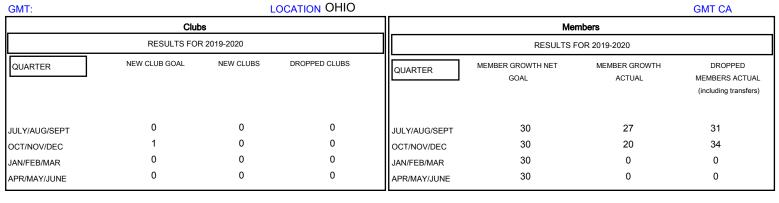
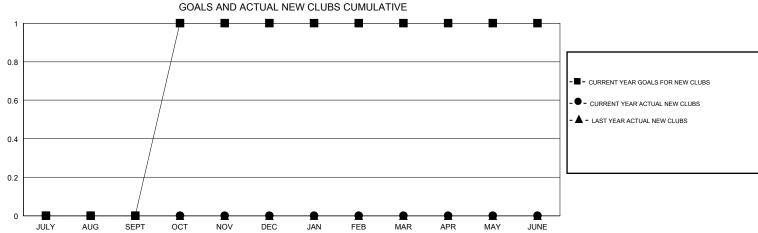
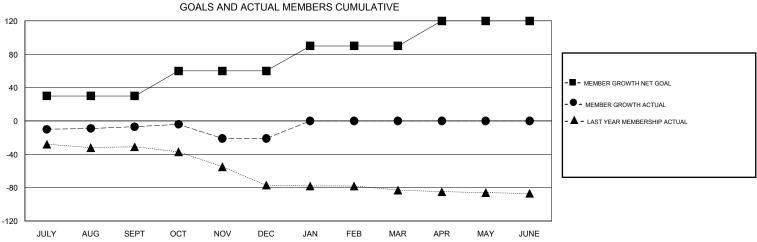
MONTHLY MEMBERSHIP PROGRESS REPORT

District 13 OH4







DROPPED CLUBS: 0		20 CLUBS OF 56 ADDED 1 OR MORE NEW MEMBERS	GENDER DISTE	GENDER DISTRIBUTION MALE 997 (65.72%)	
DROPPED MEMBERS			FEMALE	520 (34.28%)	
DECEASED	14	CLICK HERE FOR CUMULATIVE	TOTAL FAMILY UNIT MEMBERS		263
CLUB CANCELLED	0	MEMBERSHIP DATA	FAMILY MEMBERS PAYING HALF DUES		135
OTHER	51				133
TOTAL	65				

Results as of: 12/31/2019